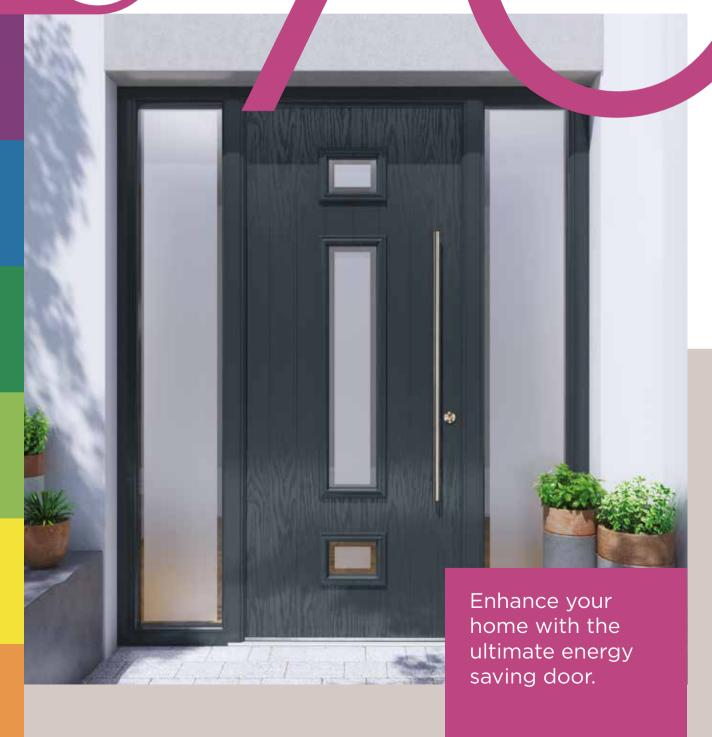
# Apeer





MORE THAN A DOOR

# Save money on your energy bills

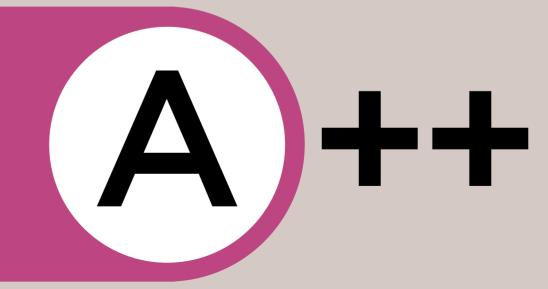


## Apeer





Our mission is to help our customers lower their energy bills in style! We set ourselves a big target: to create an A++ energy efficient door. And we did. There's no other door that comes close.



Apeer 70mm doors are proven to be nearly **7 times** more thermally resistant than other 70mm doors.

All doors are not made the same







BFRC

Apeer 70mm doors are A++ Rated.

Search for 'New World Developments' on the BFRC website to see for yourself.

With home heating energy prices skyrocketing, Apeer 70mm is a door for the times we're living through. No matter how we heat our homes – gas, electricity or oil – it's costing us all a lot more. At Apeer our doors are nearly 7 times more thermally resistant than alternative hollow monocoque doors.



6 | APEER | ENERGY EFFICIENCY MORE THAN A DOOR | 7

Here's why an Apeer 70mm is nearly **7 times** more

thermally resistant than a hollow monocoque door.

> Double sealed rebate creates an internal secondary seal

In order to demonstrate the superior thermal resistance of Apeer doors compared to our competitors, we engaged the renowned European testing certifier TÜV Rheinland, to conduct rigorous thermal testing. The results unequivocally confirm that all **Apeer 70mm doors** significantly outperform alternative options like hollow monocoque doors by nearly 7 times.

This substantial enhancement not only ensures a more comfortable and cosy environment but also translates into real savings on your annual heating bills.

Find out more about our Apeer 70mm doors at apeer.co.uk


Door and frame set are 98mm thick Super insulating Thermafill® Core Triple glazing with gas filled spaces Scan the QR code to see the test reports and all Apeer accreditations.


#### Apeer 70mm is proven to perform



#### A hollow monocoque door has high heat loss


Heat is lost through the door to the outside





# What makes an Apeer Door an A++ door?

With home heating energy prices skyrocketing, Apeer is a door for the times we're living through. No matter how we heat our homes – gas, electricity or oil – it's costing us all a lot more. At Apeer we can't do anything to bring that cost of energy down, but we can stop precious heat escaping through the biggest opening in your home.







We've put all our energy into saving yours.

Our high strength, reinforced polyurethane core provides excellent insulation against the worst of mother nature's chills.

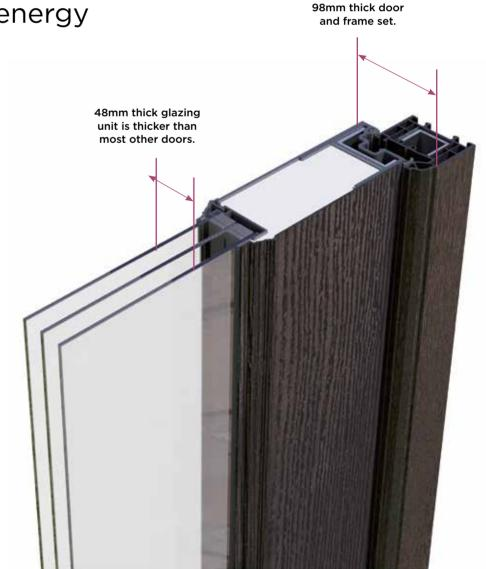
Our double rebated twin-seal construction is virtually airtight by creating an internal secondary seal.

Along with our 70mm super strong core, glass elements are triple glazed for extra insulation. We even gas-fill them for extra performance.

The unique multi-chamber, steel reinforced construction is an awesome insulator - keeping cold weather outside where it belongs.

#### A++ doors are an optional upgrade.

To achieve A++ we place a sheet of low emissivity, energy saving Low E Glass either side of our triple glazing unit, with our decorative glass in the middle. Note obscure glass is not available in A++ doors



10 | APEER | ENERGY EFFICIENCY MORE THAN A DOOR | 11

Our doors are at their best when the weather is at its worst.


For all you know, it could be blowing a gale outside, lashing rain or hailstones. Maybe all three at once. But you can't hear the wind's howl or feel the temperature drop. That's because you have an Apeer front door. Triple glazed, double rebated and twice the thickness of most others, it effortlessly keeps mother nature's wildest tantrums at bay.



#### VIRTUALLY AIRTIGHT

Our double sealed rebate is virtually airtight by creating an internal secondary seal.





#### EXTRA INSULATION


Along with our 70mm super-strong, highly insulating polyurethane core, glass elements are triple glazed for extra insulation. We can even gas-fill them for improved thermal performance.



Having one of the world's most energy efficient doors is a smart decision for wise heads. Sealing heat in while keeping cold out, they are A++ Rated by independent testers and far exceed the industry benchmark. By keeping more heat in your home, you'll keep more cash in your wallet.







12 | APEER | MAGIC WREATH HOLDER

# magic VPRATH holder





Only available on Apeer Doors, the magic wreath holder uses hidden magnets, meaning you can attach a new wreath to your door in seconds. So you can change your wreath as often as you change your mind.

#### Here's the magic touch!

The built-in magnets are completely invisible because we set them within the core of the door. All you have to do is attach the magnet kit to your wreath and hey presto. It's really that simple!





#### DOUBLE STRENGTH

The door magnets are located at 2 points for extra strength. This means you can have a wreath at a 'proud as punch' 350mm diameter.





#### FREE WREATH KIT

We give you a free wreath kit so you can hang your fav wreath as soon as your door is installed.



#### PREVENT SCRATCHING

There are attachable magnets and rubber dots in every wreath kit which prevent movement on windy days and scratching on your door.



#### SEE FOR YOURSELF!

Scan the QR code to visit apeer.co.uk/magicwreathholder and watch the video.








Magic Wreath holder is an optional extra



#### You're in safe hands.

We've thought of everything that can go wrong with your door. Then made sure it won't. From police-approved locks to high-resistant frames, you're in safe hands.





Apeer anti-burglary cylinder snap guarantee

£2000



#### A great night's sleep.

Rest easy - our doors are as secure as they come. Good to know, whether you're tucked up at home or away for the night. Every Apeer door comes with a multi-point locking system as well as a super-strong, highly insulating polyurethane core that far exceeds all Policeapproved security standards.

# Strength from within



Inside every Apeer 70mm door there's a super-strong steel and metal reinforcing that forms part of the highly insulating polyurethane core. And with a vertical steel bar running top to bottom along the inside edge, our doors far exceed Policeapproved security standards.





Super-strong, metal reinforced, highly insulating polyurethane core.






20 | APEER | SECURITY FEATURES

Yale SensCheck™ Sensors put you in control of your home security. Using SensCheck™ Sensors, you can check to see the status of your home, from anywhere, anytime.

Yale SensCheck™ Sensors are simple to install in compatible smart doors. Monitor the status of your doors and windows from anywhere at any time via the Yale Smart Living Home App. Receive notifications and tamper alerts straight to your smartphone, or chime notifications when the status of your door or windows change.



Check the status of your doors and windows with your voice.

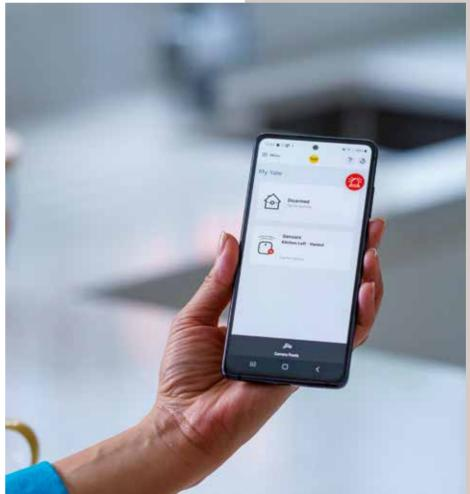
Integration with Amazon Alexa and Google Assistant makes it even easier to check the status of your home.

Simply ask, '...is the back door locked' or '...is the front door closed', and your voice assistant can tell you in real time if you've locked your door or window, giving you total peace of mind.

Integration with Philips Hue means your lights will flash once when alarm is armed, or disarmed. It can also act as a visual deterrent alongside notifications and audible alarm from the Sync Hub.

Senscheck must be specified at the time of order and it cannot be fitted once the door is installed






Please note Apeer only supplies the lock as Senscheck ready and all additional equipment and fittings must be purchased separately from Yale.

#### Benefits of SensCheck™ include:

- Sensor status notifications and tamper alerts
- Geo-fencing notifications
- Part Arm functionality
- Chime notifications
- Integration with Amazon Alexa, Google Assistant and Philips Hue
- BSI IoT accredited
- Ability to upgrade to full Yale Smart Security System



22 | APEER | SECURITY FEATURES MORE THAN A DOOR | 23



#### We've got your back. And your front.

Install an Apeer door and you'll have the weight of our entire design team and security specialists protecting you and your home from intruders. Our doors comfortably exceed all industry standard impact and cut-through tests.

Secured by Design doors must be ordered with laminated glass.











Toughened, triple glazing housed in reinforced mouldings with the optional extra of laminate glass for optimum security.



Extremely strong vertical steel reinforcing bar in our doors adds rigidity and security.



A strong coupling bar adds strength and stability.





Multi-point Yale locking system features two rollers, three hooks, two deadbolts and a latch. It secures the door from top to bottom.

Hardened steel hinge bolts make it virtually impossible to force open our doors or lift them off their hinges.

MORE THAN A DOOR | 25

# You pick the colour, we match it.

If one of our 27 colours isn't exactly what you're looking for, our manufacturing process enables you to match your door to most colours. Simply bring along a RAL or BS colour reference and we'll match it.













Door Corellia APW2 with RG160 in door, RG151S in Sidepanels in Agate Grey

26 | APEER | COLOUR CHOICES

## Check out our standard and premium colour palettes.

#### LOW MAINTENANCE

To keep your Apeer door looking great, gently wipe down your door with warm soapy water and a soft cloth.

#### STANDARD COLOURS

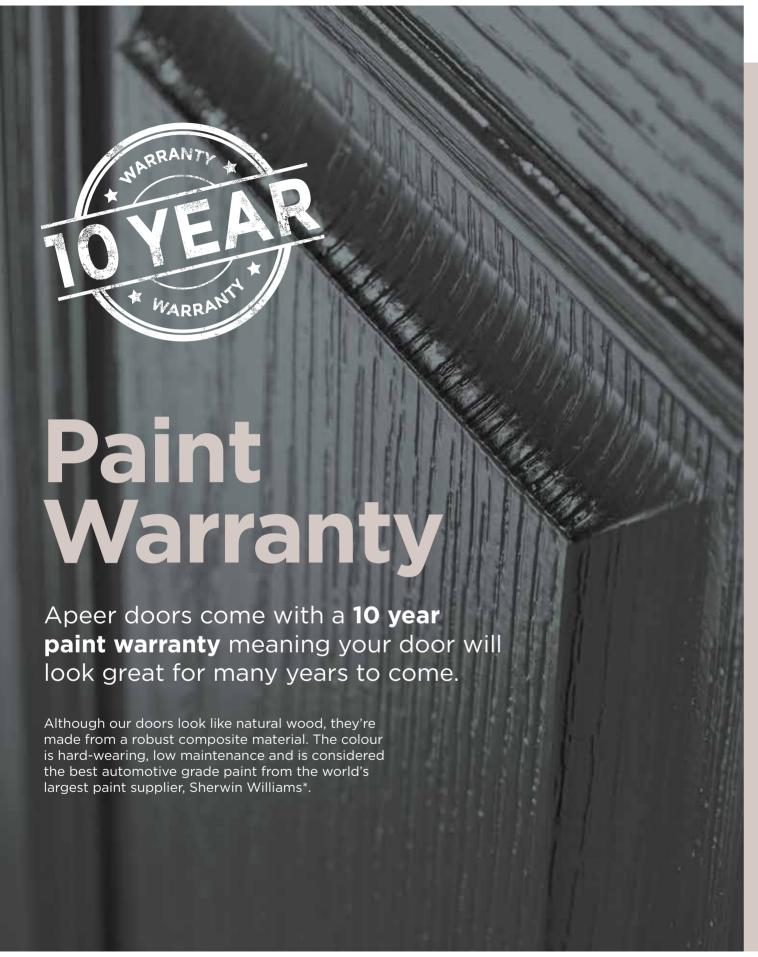


#### PREMIUM COLOURS



Metallic Colours are not available. There is an extra charge for Premium and RAL/BS colours. We may not be able to match all RAL/BS colours. 5 year guarantee on Premium Colours


28 | APEER MORE THAN A DOOR | 29





Free with every Apeer door: an extra day's holiday each year.

Because you never have to strip, sand or paint an Apeer door. Ever. You get extra time off - that rare sunny day you'd normally spend refurbishing your flaky, peeling door.




30 | APEER MORE THAN A DOOR | 31

## 10 Year Anti-Bow Warranty

Exterior wooden doors can bow by up to 7mm when external and internal temperatures vary. Apeer doors are 60% thicker than other doors in the market and have a GRP and steel reinforced door sash with a double rebated construction. With 7 layers of interwoven fibreglass skins for enhanced strength and durability, Apeer Doors will always retain their shape and stay fully operational\*.







# The solid 'thwump' when you close an Apeer door sounds like no other.

It's a sound that signals superior construction, a reinforced frame, virtually airtight seals and completely wood free. Which is why we can bring you an industry first, 10 Year Anti-Bow Warranty so you know that your Apeer door will perform for years.




All doors with code ACD are extra wide.

# Extra wide doors, perfect for accessibility

Wider than our standard doors, our accessible doors are available up to 1087mm wide, allowing ample room for wheelchairs, walking aids and many battery-powered mobility scooters.










The glazing trim on the extra wide ACD traditional doors has been designed to protrude out from the door, and is different to the finish on our standard (AP) doors.



LCDG3 with RG154 in door, RG15OSL in Sidepanels in White

34 | APEER | TRADITIONAL COLLECTION



# TRADITIONAL COLLECTION

Elegantly timeless, the Apeer Traditional Collection is designed to enhance homes with traditional good looks.

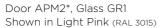
#### Glazing Add a personal touch

Amazing


with bespoke, handcrafted glass.

You've chosen the door style and picked a colour that perfectly complements your home. Now for the finishing touch: glass designed by you and handcrafted by our inhouse artisan glaziers.





GRI glass has been designed by our inhouse glass designers and any imprints on the film are a natural part of the handcrafted process.



**A**++

Glass Code BO500 Colour Cream

**A**++





Every effort has been made to reproduce the colour of our Apeer doors and the coloured film in the decorative glass designs. However, printing constraints will give rise to some colour deviation. All Apeer 70mm doors are triple glazed as standard. Please note the grain on the GRP Apeer door does not replicate the grain on the frames as it is a PVC foil. Sidelight and toplight designs will depend on sidelight and toplight final sizes and may vary from design shown. Coloured film in glass designs is not an exact match to the door colour.

**38** | APEER

#### Witton

Door ACDM2, Glass SB121 Shown in Agate Grey



Door ACDM2, Glass RG16, Sidelight Glass Minster Shown in Anthracite Grey



Door ACDM2, Glass RG150, Sidelight Glass Minster Shown in Dark Red



Door ACDM2, Glass RG151, Sidelight Glass SB26 Shown in Dark Red



Door ACDM2, Glass RG21, Sidepanel Glass RG21SL Shown in White



Every effort has been made to reproduce the colour of our Apeer doors and the coloured film in the decorative glass designs. However, printing constraints will give rise to some colour deviation. All Apeer 70mm doors are triple glazed as standard. Please note the grain on the GRP Apeer door does not replicate the grain on the frames as it is a PVC foil. Sidelight and toplight designs will depend on sidelight and toplight final sizes and may vary from design shown. Coloured film in glass designs is not an exact match to the door colour.

#### Dunluce 1

Door APA1, Glass LO64\* Shown in Agate Grey



#### Amazing Glazing

Add a personal touch with bespoke, handcrafted glass.

You've chosen the door style and picked a colour that perfectly complements your home. Now for the finishing touch: glass designed by you and handcrafted by our inhouse artisan glaziers.



**Dunluce 3 APA3**Glass Code LF549
Colour Anthracite Grey

#### **Dunluce 2,** Door APA2, Glass BO500\* Shown in Dark Red



++
Furniture Shown: Architect etterolate all shown in ser



**Dunluce 3 APA3**Glass Code BO508
Colour Light Pink



**Dunluce 3 APA3**Glass Code LO64
Colour Chartwell Green

#### Banwell 3

Door ACDA3, Glass RG182, Sidepanel Glass RG151SL Shown in Anthracite Grey



### Amazing Glazing

Add a personal touch with bespoke, handcrafted glass.

You've chosen the door style and picked a colour that perfectly complements your home. Now for the finishing touch: glass designed by you and handcrafted by our inhouse artisan glaziers.





Door ACDA3, Glass RG182

Shown in Orchid Pink

Glass Code RG36 Colour Agate Grey






Glass Code BO556 Colour White



Every effort has been made to reproduce the colour of our Apeer doors and the coloured film in the decorative glass designs. However, printing constraints will give rise to some colour deviation. All Apeer 70mm doors are triple glazed as standard. Please note the grain on the GRP Apeer door does not replicate the grain on the frames as it is a PVC foil. Sidelight and toplight designs will depend on sidelight and toplight final sizes and may vary from design shown. Coloured film in glass designs is not an exact match to the door colour.

#### Portland

Door APL2, Glass BO510\* Shown in Porcelain Blue



#### Amazing Glazing

Add a personal touch with bespoke, handcrafted glass.

You've chosen the door style and picked a colour that perfectly complements your home. Now for the finishing touch: glass designed by you and handcrafted by our inhouse artisan glaziers.



Glass Code BO508 Colour Traffic Red





Turniture Shown: Karcher Handle, Uall shown in Chrome. \*Glass design








Glass Code FT35 Clear lines and fused tiles on sandblasted background Colour Light Grey

46 | APEER


#### Portland

Door APL2, Glass TP1\* Shown in Heather Violet Pink (RAL 4003)



#### Portland

Door APL2, Glass LF517\* Shown in Rosewood



Every effort has been made to reproduce the colour of our Apeer doors and the coloured film in the decorative glass designs. However, printing constraints will give rise to some colour deviation. All Apeer 70mm doors are triple glazed as standard. Please note the grain on the GRP Apeer door does not replicate the grain on the frames as it is a PVC foil. Sidelight and toplight designs will depend on sidelight and toplight final sizes and may vary from design shown. Coloured film in glass designs is not an exact match to the door colour.

Door APY2, Glass FT35\* Shown in Anthracite Grey



#### Amazing Glazing

Add a personal touch with bespoke, handcrafted glass.

You've chosen the door style and picked a colour that perfectly complements your home. Now for the finishing touch: glass designed by you and handcrafted by our inhouse artisan glaziers.



Glass Code BO7 Colour Agate Grey











Glass Code LO21 Colour Porcelain Blue

Every effort has been made to reproduce the colour of our Apeer doors and the coloured film in the decorative glass designs. However, printing constraints will give rise to some colour deviation. All Apeer 70mm doors are triple glazed as standard. Please note the grain on the GRP Apeer door does not replicate the grain on the frames as it is a PVC foil. Sidelight and toplight designs will depend on sidelight and toplight final sizes and may vary from design shown. Coloured film in glass designs is not an exact match to the door colour.

#### Lambton

Door APS2, Glass B07\* Shown in Rosewood



Add a personal touch with bespoke, handcrafted glass.

You've chosen the door style and picked a colour that perfectly complements your home. Now for the finishing touch: glass designed by you and handcrafted by our inhouse artisan glaziers.



Glass Code BO506 Colour Traffic Red





Glass Code BO508 Colour Porcelain Blue



Glass Code LF517 Colour Black



Every effort has been made to reproduce the colour of our Apeer doors and the coloured film in the decorative glass designs. However, printing constraints will give rise to some colour deviation. All Apeer 70mm doors are triple glazed as standard. Please note the grain on the GRP Apeer door does not replicate the grain on the frames as it is a PVC foil. Sidelight and toplight designs will depend on sidelight and toplight final sizes and may vary from design shown. Coloured film in glass designs is not an exact match to the door colour.

#### Corellia

Door APW2, Glass RG160, Sidepanel Glass RG151SL, Shown in Light Grey



G

#### Every effort has been made to reproduce the colour of our Apeer doors and the coloured film in the decorative glass designs. However, printing constraints will give rise to some colour deviation All Apeer 70mm doors are triple glazed as standard. Please note the grain on the GRP Apeer door does not replicate the grain on the frames as it is a PVC foil. Sidelight and toplight designs will depend on sidelight and toplight final sizes and may vary from design shown. Coloured film in glass designs is not an exact match to the door colour. Letterplate not available in this style.

#### Door APW2, Glass RG161, Sidepanel Glass RG150SL Shown in White

#### Amazing Glazing

Add a personal touch with bespoke, handcrafted glass.

You've chosen the door style and picked a colour that perfectly complements your home. Now for the finishing touch: glass designed by you and handcrafted by our inhouse artisan glaziers.



Glass Code SB27 Colour Heather Violet Pink





Glass Code FT48 Clear lines and fused tiles on sandblasted background Colour Traffic Red



#### Corellia

Door APW2, Glass RG62, Sidepanel Glass RG21SL, Shown in Anthracite Grey





Every effort has been made to reproduce the colour of our Apeer doors and the coloured film in the decorative glass designs. However, printing constraints will give rise to some colour deviation. All Apeer 70mm doors are triple glazed as standard. Please note the grain on the GRP Apeer door does not replicate the grain on the frames as it is a PVC foil. Sidelight and toplight designs will depend on sidelight and toplight final sizes and may vary from design shown. Coloured film in glass designs is not an exact match to the door colour.

#### Hoth

Door ACDG3, Glass RG154, Sidepanel Glass RG150SL, Shown in White



#### Amazing Glazing

Add a personal touch with bespoke, handcrafted glass.

You've chosen the door style and picked a colour that perfectly complements your home. Now for the finishing touch: glass designed by you and handcrafted by our inhouse artisan glaziers.





Glass Code RG181 Colour Cream



Door ACDG3, Glass RG155, Sidepanel Glass RG21SL,

Shown in Black





Glass Code FT43 Clear lines and fused tiles on sandblasted background Colour Light Blue

Glass Code SQ Lead (Square Lead) Colour Turquoise Blue

Every effort has been made to reproduce the colour of our Apeer doors and the coloured film in the decorative glass designs. However, printing constraints will give rise to some colour deviation. All Apeer 70mm doors are triple glazed as standard. Please note the grain on the GRP Apeer door does not replicate the grain on the frames as it is a PVC foil. Sidelight and toplight designs will depend on sidelight and toplight final sizes and may vary from design shown. Coloured film in glass designs is not an exact match to the door colour.

#### Amazing Glazing

Add a personal touch with bespoke, handcrafted glass.

You've chosen the door style and picked a colour that perfectly complements your home. Now for the finishing touch: glass designed by you and handcrafted by our inhouse artisan glaziers.



Glass Code RG6 Colour Traffic Yellow





Glass Code RG41 Colour Black



Glass Code RG4 Colour Pale Lilac

# Mandalore



Every effort has been made to reproduce the colour of our Apeer doors and the coloured film in the decorative glass designs. However, printing constraints will give rise to some colour deviation All Apeer 70mm doors are triple glazed as standard. Please note the grain on the GRP Apeer door does not replicate the grain on the frames as it is a PVC foil. Sidelight and toplight designs will depend on sidelight and toplight final sizes and may vary from design shown. Coloured film in glass designs is not an exact match to the door colour.

60 | APEER

#### Endor

Door ACDQ2, Glass RG158, Sidepanel Glass RG151SL, Shown in Porcelain Blue



#### Amazing Glazing

Add a personal touch with bespoke, handcrafted glass.

You've chosen the door style and picked a colour that perfectly complements your home. Now for the finishing touch: glass designed by you and handcrafted by our inhouse artisan glaziers.



Glass Code RG159 Colour Anthracite Grey





Glass Code BO7 Colour Light Grey

Glass Code BO556 Colour Traffic Red

#### Door ACDV2, Glass RG168, Sidepanel Glass RG21SL





Add a personal touch with bespoke, handcrafted glass.

You've chosen the door style and picked a colour that perfectly complements your home. Now for the finishing touch: glass designed by you and handcrafted by our inhouse artisan glaziers.



Glass Code SB27 Colour Light Blue



Glass Code FT48 Clear lines and fused tiles on sandblasted background Colour Traffic Yellow



Glass Code Diamond Lead (DL) Colour Traffic Purple

#### Alderaan

Letterplate not available on this door style

Door ACDV2, Glass RG167, Sidepanel Glass RG162SL, Shown in Anthracite Grey



Every effort has been made to reproduce the colour of our Apeer doors and the coloured film in the decorative glass designs. However, printing constraints will give rise to some colour deviation. All Apeer 70mm doors are triple glazed as standard. Please note the grain on the GRP Apeer door does not replicate the grain on the frames as it is a PVC foil. Sidelight and toplight designs will depend on sidelight and toplight final sizes and may vary from design shown. Coloured film in glass designs is not an exact match to the door colour.

64 | APEER MORE THAN A DOOR | 65

#### Toppin 3

Door ACDC3, Glass RG1 Shown in Dark Red



#### Amazing Glazing

Add a personal touch with bespoke, handcrafted glass.

You've chosen the door style and picked a colour that perfectly complements your home. Now for the finishing touch: glass designed by you and handcrafted by our inhouse artisan glaziers.



**Toppin 5** ACDC5 Glass Code External Bar Colour Black





**Toppin 2** ACDC2 Glass Code RG34 Colour Dark Green



**Toppin 3** ACDC3 Glass Code RG30 Colour Oak

Every effort has been made to reproduce the colour of our Apeer doors and the coloured film in the decorative glass designs. However, printing constraints will give rise to some colour deviation. All Apeer 70mm doors are triple glazed as standard. Please note the grain on the GRP Apeer door does not replicate the grain on the frames as it is a PVC foil. Sidelight and toplight designs will depend on sidelight and toplight final sizes and may vary from design shown. Coloured film in glass designs is not an exact match to the door colour.

RG glass designs are only available in the door styles shown and are not available on other door styles. Matching fully glazed sidelights are not available for RG glass, some RG glass is available with matching side panels. There is no choice of backing glass with RG glass. RG glass is only available as shown and cannot be changed by Apeer.

66 | APEER MORE THAN A DOOR | 67

#### Marmion

Door ACDL2, Glass RG29 Shown in Chartwell Green



#### Amazing Glazing

Add a personal touch with bespoke, handcrafted glass.

You've chosen the door style and picked a colour that perfectly complements your home. Now for the finishing touch: glass designed by you and handcrafted by our inhouse artisan glaziers.



**Downton** ACDL3 Glass Code RG16 Colour Dark Green









**Marmion** ACDL2 Glass Code RG23 Colour Steel Blue

Every effort has been made to reproduce the colour of our Apeer doors and the coloured film in the decorative glass designs. However, printing constraints will give rise to some colour deviation. All Apeer 70mm doors are triple glazed as standard. Please note the grain on the GRP Apeer door does not replicate the grain on the frames as it is a PVC foil. Sidelight and toplight designs will depend on sidelight and toplight final sizes and may vary from design shown. Coloured film in glass designs is not an exact match to the door colour.

RG glass designs are only available in the door styles shown and are not available on other door styles. Matching fully glazed sidelights are not available for RG glass, some RG glass is available with matching side panels. There is no choice of backing glass with RG glass. RG glass is only available as shown and cannot be changed by Apeer.

68 | APEER | TRADITIONAL COLLECTION MORE THAN A DOOR | 69

Kirtling APG4 FT48





## STABLE DOORS

Perfect for lazy summer days and fresh frosty mornings, stable doors keep pets and children secure while letting air circulate and sunlight stream in. They also add a touch of rustic charm to any home.





Every effort has been made to reproduce the colour of our Apeer doors and the coloured film in the decorative glass designs. However, printing constraints will give rise to some colour deviation. All Apeer 70mm doors are triple glazed as standard. Please note the grain on the GRP Apeer door does not replicate the grain on the frames as it is a PVC foil. Glass designs shown in sidelights may vary depending on sidelight width. Coloured film in glass designs is not an exact match to the door colour. Stable doors are not suitable for extremely exposed locations.

#### Hanwell Stable

Door APY4, Glass BO500\* Shown in Cream



Door ACDV2 French doors, Glass RG167, Sidelight Glass SB27, Shown in Agate Grey





Door ACDV2 French doors, Glass RG168, Sidelight Glass SB27, Shown in Black



## FRENCH DOORS

Our double doors make a grand entrance. They not only give the front of your home scale and stature, they feature all the robust safety benefits of our single doors. And with a double rebate and triple glazing as standard, they are equally energy efficient.









# ROSE GOLD COLLECTION

Distinctively different and fabulously ontrend, the door furniture and glass designs in our Rose Gold Collection are an exquisite expression of individuality. The Collection has been created to complement the Sweet door furniture range and our pink door shades, but also allows you a bolder choice when paired with creams and pastel colours.

Rowton APM2\* Glass GR1

Shown in Light Pink (RAL 3015)

74 | APEER | COLOUR CHOICES

# Bespoke Colours

Your front door is the focal point of your home's façade. But it's more than just an entrance. It speaks to the world on your behalf. It reflects your personality and stands for the same things you do.







Rainbow colour options only available on door style APY2 and colours can not be changed as shown

Colours featured are (left to right): Telemagenta Pink (RAL 4010), Traffic Red (RAL 3020), Mandarin Orange (BS06E51), Traffic Yellow (RAL 1023), Racing Green (RAL 6005), Steel Blue, Traffic Purple (RAL 4006), Telemagenta Pink (RAL 4010).

Outer frame and glazing trim are shown in Standard White.

Glass design is lead and coloured film



Every effort has been made to reproduce the colour of our Apeer doors and the coloured film in the decorative glass designs. However, printing constraints will give rise to some colour deviation. Please note the grain on the GRP Apeer door does not replicate the grain on the frame as it is a PVC foil. Glass designs shown in sidelights may vary depending on sidelight width. Coloured film in glass designs is not an exact match to the door colour. Sidelights and toplights for TP glass designs are only available as triple glazed units. Rose Gold designs shown with Antique grey lead.


The glass has been designed by our inhouse glass designers specifically for this collection and any imprints on the film are a natural part of the handcrafted process.

76 | APEER | COLOUR CHOICES MORE THAN A DOOR | 77

# Fabulous Flamingo

We pride ourselves on the creativity of our amazing glazing artisans. Send us your dream glass design and we'll do our best to make your dream a reality.








Fabulous Flamingo door style shown is ACDV2 Alderaan in Telemagenta Pink (RAL 4010).

Glass design is lead and coloured film.



78 | APEER | CONTEMPORARY COLLECTION



# CONTEMPORARY COLLECTION

Clean, fresh lines and polished angular details make our Contemporary collection perfect for cutting edge homes and forward-thinking owners

Door APTS33, Glass SB27 Shown in Anthracite Grey



Every effort has been made to reproduce the colour of our Apeer doors and the coloured film in the decorative glass designs. However, printing constraints will give rise to some colour deviation. All Apeer 70mm doors are triple glazed as standard. Please note the grain on the GRP Apeer door does not replicate the grain on the frames as it is a PVC foil. Glass designs shown in sidelights may vary depending on sidelight width. Coloured film in glass designs is not an exact match to the door colour. The glass has been designed by our inhouse glass designers specifically for this collection and any imprints on the film are a natural part of the handcrafted process.

Door APTS33, Glass TP4\* Shown in Antique Pink (RAL 3014)

# Amazing Glazing

Add a personal touch with bespoke, handcrafted glass.

You've chosen the door style and picked a colour that perfectly complements your home. Now for the finishing touch: glass designed by you and handcrafted by our inhouse artisan glaziers.



Glass Code RG20 Colour Light Blue




Glass Code FT50 (no sandblasting) Colour Pale Lilac

Glass Code BO500 Colour Porcelain Blue

# Mawes

Door APTS2, Glass BO500\* Shown in Black



#### Glass Code SB27 Colour Green Mist

Door APTS2, Glass BO501 Shown in Light Grey

# Amazing Glazing

Add a personal touch with bespoke, handcrafted glass.

You've chosen the door style and picked a colour that perfectly complements your home. Now for the finishing touch: glass designed by you and handcrafted by our inhouse artisan glaziers.



Glass Code BO559 Colour Agate Grey





Glass Code RG46 Colour Turquoise Blue

**A**++

Every effort has been made to reproduce the colour of our Apeer doors and the coloured film in the decorative glass designs. However, printing constraints will give rise to some colour deviation. All Apeer 70mm doors are triple glazed as standard. Please note the grain on the GRP Apeer door does not replicate the grain on the frames as it is a PVC foil. Glass designs shown in sidelights may vary depending on sidelight width. Coloured film in glass designs is not an exact match to the door colour. The glass has been designed by our inhouse glass designers specifically for this collection and any imprints on the film are a natural part of the handcrafted process.

# Dalston

Door APTS12, Glass FT50 on clear glass Sidelight Glass SB27, Shown in Black



# Amazing Glazing

Add a personal touch with bespoke, handcrafted glass.

You've chosen the door style and picked a colour that perfectly complements your home. Now for the finishing touch: glass designed by you and handcrafted by our inhouse artisan glaziers.



Glass Code SB123 Colour Light Blue



Glass Code SB26 Colour Traffic Yellow






Glass Code SB27 Colour Light Grey

Every effort has been made to reproduce the colour of our Apeer doors and the coloured film in the decorative glass designs. However, printing constraints will give rise to some colour deviation. All Apeer 70mm doors are triple glazed as standard. Please note the grain on the GRP Apeer door does not replicate the grain on the frames as it is a PVC foil. Glass designs shown in sidelights may vary depending on sidelight width. Coloured film in glass designs is not an exact match to the door colour. The glass has been designed by our inhouse glass designers specifically for this collection and any imprints on the film are a natural part of the handcrafted process.

Door APTS16, Glass RG21, Sidelight Glass SB27, Shown in White



# Amazing Glazing

Add a personal touch with bespoke, handcrafted glass.

You've chosen the door style and picked a colour that perfectly complements your home. Now for the finishing touch: glass designed by you and handcrafted by our inhouse artisan glaziers.



Glass Code SB121 Colour Traffic Red










Glass Code RG23 Colour Black

Every effort has been made to reproduce the colour of our Apeer doors and the coloured film in the decorative glass designs. However, printing constraints will give rise to some colour deviation. All Apeer 70mm doors are triple glazed as standard. Please note the grain on the GRP Apeer door does not replicate the grain on the frames as it is a PVC foil. Glass designs shown in sidelights may vary depending on sidelight width. Coloured film in glass designs is not an exact match to the door colour. The glass has been designed by our inhouse glass designers specifically for this collection and any imprints on the film are a natural part of the handcrafted process.

# Beetham

Door APTS6, Glass SB27, Sidelight Glass SB27 with Clear backing glass, Shown in Dark Green



**Beetham** APTS6 Glass Code RG35

Amazing Glazing

Add a personal touch with bespoke, handcrafted glass.

You've chosen the door style and picked a colour that perfectly complements your home. Now for the finishing touch: glass designed by you and handcrafted by our inhouse artisan glaziers.



Kenmure APTS4 Glass Code SB27 Colour Dark Green



**Beetham** APTS6 Glass Code FT50 (no sandblast) Colour Green Mist





**Kenmure** APTS4 Glass Code RG20 Colour Anthracite Grey



**Beetham** APTS6 Glass Code RG18

Every effort has been made to reproduce the colour of our Apeer doors and the coloured film in the decorative glass designs. However, printing constraints will give rise to some colour deviation. All Apeer 70mm doors are triple glazed as standard. Please note the grain on the GRP Apeer door does not replicate the grain on the frames as it is a PVC foil. Glass designs shown in sidelights may vary depending on sidelight width. Coloured film in glass designs is not an exact match to the door colour. The glass has been designed by our inhouse glass designers specifically for this collection and any imprints on the film are a natural part of the handcrafted process.

# Compton

Door APTS26, Glass RG54, Sidelight Glass SB27, Shown in Light Grey



# Amazing Glazing

Add a personal touch with bespoke, handcrafted glass.


You've chosen the door style and picked a colour that perfectly complements your home. Now for the finishing touch: glass designed by you and handcrafted by our inhouse artisan glaziers.



**Compton** APTS26 Glass Code RG165 Colour White



**Lulworth** APTS29 Glass Code RG164 Colour Light Blue





**Compton** APTS26 Glass Code RG162 Colour Mandarin Orang

dth. Coloured rafted process.

Every effort has been made to reproduce the colour of our Apeer doors and the coloured film in the decorative glass designs. However, printing constraints will give rise to some colour deviation. All Apeer 70mm doors are triple glazed as standard. Please note the grain on the GRP Apeer door does not replicate the grain on the frames as it is a PVC foil. Glass designs shown in sidelights may vary depending on sidelight width. Coloured film in glass designs is not an exact match to the door colour. The glass has been designed by our inhouse glass designers specifically for this collection and any imprints on the film are a natural part of the handcrafted process.

# Mortham

Door APTSO, Sidelight Glass SB27 Shown in Anthracite Grey

# Bickleigh

Door APTS25, Glass SB27 Shown in Light Grey






Every effort has been made to reproduce the colour of our Apeer doors and the coloured film in the decorative glass designs. However, printing constraints will give rise to some colour deviation. All Apeer 70mm doors are triple glazed as standard. Please note the grain on the GRP Apeer door does not replicate the grain on the frames as it is a PVC foil. Glass designs shown in sidelights may vary depending on sidelight width. Coloured film in glass designs is not an exact match to the door colour. The glass has been designed by our inhouse glass designers specifically for this collection and any imprints on the film are a natural part of the handcrafted process.

wn: Karcher Handle shown in Stainless Steel. SB27 clear visible border is 25mm.

# SMOOTH AS

Our designers have created a sleek and effortlessly luxurious range that makes a stylish statement. The surface of Silka has a unique, smooth texture that sets the range apart from any other.



# Hayton

Door SFG20, Glass RG163, Sidepanel Glass RG163SL Shown in Black with Lines

Available in any colour

LOVE EVERY

# COLOUR

You bring the colour.
We'll match the door.
New Silka Colour.
A match for anything.



# Hayton

Door SFG20, Glass RG164, Sidepanel Glass RG164SL Shown in Light Pink

### Available in any **colour**




Door SFG20, Glass RG162, Sidepanel Glass RG162SL Shown in Anthracite Grey

#### Available in any colour



Door SFG20, Glass RG165, Sidepanel Glass RG165SL Shown in Porcelain Blue

#### Available in any colour




Door SFG20, Glass RG166, Sidepanel Glass RG166SL Shown in Green Mist

#### Available in any colour





Every effort has been made to reproduce the colour of our Apeer doors and the coloured film in the decorative glass designs. However, printing constraints will give rise to some colour deviation. All Apeer 70mm doors are triple glazed as standard. Please note the grain on the GRP Apeer door does not replicate the grain on the frames as it is a PVC foil. Glass designs shown in sidelights may vary depending on sidelight width. Coloured film in glass designs is not an exact match to the door colour.



Introducing a new smooth textured glazing trim on our Silka Doors. This new design allows us to offer the Silka Hayton door style in all our colours, making it more versatile and suitable for any residential setting.



Wilton Door SFG7 - Glass Trim, Glass SB27 Shown in Black with Lines



Wilton

Door SFG7 - Glass Trim, Glass SB27 Shown in Anthracite Grey



CARREL SECOND ENGLISHED STATE OF THE PROPERTY OF THE SECOND SECON



#### WAIST HIGH LOCK SYSTEM

Shown (left) with round escutcheon plate and 1200mm bar pull handle.



Shown (above) with round escutcheon plate and Karcher lever handle.

SILKA COLOUR OPTIONS:

# SFGO - SFG6

Available in all colours including suitable RAL and BS colours.

#### SFG7 + SFG8

Only available in Anthracite grey and Black outside (to match the all-glass trim).

#### SFG20

Available in all colours including suitable RAL and BS colours.

#### Bespoke lines

Only available on Anthracite grey and Black

#### INTERNAL GLAZING FINISH

All-glass glazing trims are finished with stainless steel trims on the inside.



#### CONTEMPORARY FRAME

The Silka Collection is manufactured with a chamfered frame.



#### HINGE OPTIONS

All Silka doors are available with a choice of two hinges:

Flag Hinges

Butt Hinges





Internal view: Light Grey shown with round escutcheon plate and Karcher lever handle.






FINGER PULL Shown in stainless steel. Also available in black.







# MODO COLLECTION

The very latest international design trends influence our cutting edge Modo Collection.

108 | APEER | MODO COLLECTION


# Somerton

Door AMD2, Glass ST61, Sidelight Glass SB27 Shown in Anthracite Grey



Elsdon

Door AMD5, Glass SR30, Sidelight Glass SB27 Shown in Anthracite Grey



# Our new glazed GRP side panels add style and sophistication to your home.

The ultimate partner to your door. Perfectly match your door glass design with your sidelight glass using our latest innovation in sidelight design. The moulded glazing trim matches perfectly to the door and we ensure a designer look by lining the top of the door and side panel trims across the full width of your door set.



Apeer side panels are made using high strength glass fibre laminate, utilising a combination of glass fibre weave, reinforced with magnesium silicate board and high density foam to ensure the ultimate in security and energy efficiency.















Max width: 550mm inc frame Max height: same height as door Min width: TBC Min height: TBC Witness lines are visible between the horizontal and vertical panels that make up the doors and side panels. Combined with our realistic grained finish, the witness lines add to the natural look of your door.

# ACCESSORIES

Designed with care and crafted to last, our accessories have been created to complement our door collections. From traditional rustic metalwork to high-end polished chrome, you don't have to look further than the next few pages to complete your Apeer door.



#### PREMIUM

# Architectural Door Furniture

Architectural Door Furniture is available in 2 colours: Chrome & Satin Silver

Door Handle shown in Chrome





Door Knocker and Push-in Letterplate both shown in Chrome





MORE THAN A DOOR | 115

#### PREMIUM

# Heritage Door Furniture

Bull Ring Knocker Shown in Satin Silver





Our Heritage range has been designed with curved corners on the handle and letterplate to suit a more traditional style.

Heritage Door Furniture is available in 2 colours: Chrome & Satin Silver

Doctors Knocker only available in Chrome as shown





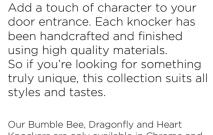
Push-in Letterplate Shown in Chrome

Door Pull Showin in Satin Silver

Door Handle Shown in Chrome

#### PREMIUM

# Limited Edition Door Knockers



Our Bumble Bee, Dragonfly and Heart Knockers are only available in Chrome and can only be fitted to certain door styles.






Dragonfly Knocker Shown in Chrome



Heart Knocker Shown in Chrome





#### PREMIUM

## Sweet Door Furniture

Door Handle shown in Rose Gold



Sweet Door Furniture is available in 5 colours: Rose Gold, Chrome, Black, Satin Silver and Gold.

Door Knocker shown in Rose Gold



Letterplate and Numeral shown in Rose Gold





#### PREMIUM

# Stainless Steel Door Furniture

Our stainless-steel door furniture is particularly suited to coastal areas with higher salt content in the air. Corrosion-resistant, just like the doors themselves, means minimal upkeep and maximum visual impact.

Door Handle shown in Stainless Steel





Door Knocker and Letterplate both shown in Stainless Steel





# Contemporary Door Handles

Our range of modern, stainless steel and black handles will give your door a super-sleek look.



Lynx - Black Round Handle



Polaris - Black Square Handle



Antares - Stainless Steel Round Handle



Epsilon - Stainless Steel Square Handle



Waist high lock system with round escutcheon plate and Karcher lever handle.

# Contemporary Bar Pull Handles

Table showing options for possible handle combinations:

| Bar Handle + Escutcheon + finger pull only  Bar Handle + Lever Handle escutcheon plate  Escutcheon plate  Escutcheon plate  Escutcheon plate | tside     | Inside                                |
|--|-----------|---------------------------------------|
| escutcheon plate finger pull only  Bar Handle + escutcheon plate  Escutcheon plate Escutcheon plate  | 11011010  | Bar Handle +<br>escutcheon plate      |
| escutcheon plate  Escutcheon plate  Escutcheon plate   | 11011010  | 200010110011                          |
|  | 11011010  | Lever Handle                          |
|  |           | Escutcheon plate and finger pull only |
| Lever Handle Lever Handle  | er Handle | Lever Handle                          |













Bar Handle

n ndle



1200mm Black Bar Handle



1200mm Black Square Bar Handle



#### PREMIUM

# Forged Black Door Furniture



#### PREMIUM

# Pewter Door Furniture




## Door Handles



# Door Knockers

# Contemporary Knocker Scroll Knocker Slimline Knocker Slimline Knocker Slimline Knocker Antique Black Bronze Chrome Antique Black B



# Door Letterplates and Accessories

Letterplates



Satin Silver













124 | APEER | ACCESSORIES MORE THAN A DOOR | 125

Escutcheon Plate Shown in stainless steel. Also available in brass.



Finger Pull Shown in stainless steel. Also available in black and brass.



Flag Hinge















Available in: Antique Black Black Bronze

Gold Satin Silver

Numerals



Spyholes







Euro Rebate Butt Hinge Butt hinges are available in Gold, White, Chrome and Brown

BACKING GLASS OPTIONS

All of the door designs (except RG glass codes) featured throughout the brochure can be backed with a range of obscure glass to suit all requirements for energy efficiency, safety and privacy. This is our standard range but we can offer more styles upon request. Please note there may be an additional charge for non standard obscure glass patterns. There is no choice of backing glass for any of the RG glass code designs shown.





Flemish

Cotswold



Stippolyte



Contour





Satin

126 | APEER | ACCESSORIES MORE THAN A DOOR | 127

#### THRESHOLD OPTIONS



MDS70 Threshold (25mm) Shown with ramp Distance from bottom of door leaf to bottom of threshold 18mm



uPVC Low Frame Threshold Distance from bottom of door leaf to bottom of threshold 27mm



uPVC Full Frame Threshold Distance from bottom of door leaf to bottom of threshold 43mm

#### HALF AND QUARTER PANELS



Half Panel Sizing

APHP1

Min width - 585mm Min height - 688mm Max width - 900mm Max height - 914mm



#### **Quarter Panel Sizing** APQP1

Min width - 264mm

Min height - 688mm Max width - 540mm Max height - 900mm



Flat Panel Sizing APFP1

Max width - 420mm Max height - 885mm



T&G Panel Sizing APTGH

Max width - 1026mm Max height - 1089mm

#### SIDELIGHTS AND TOPLIGHTS

All decorative glass designs shown in doors with the RG code are available with a choice of sidelight and toplight options as shown. Due to the unique construction of the RG glass it is not possible to create matching sidelights or toplights.



Clear on Clear



Satin Backing Glass



Gluechip Toplight



Gluechip



six standard glass patterns)



Sandblasted with Clear Border

#### MODO DOORS

#### Pages 94-97



Kylemore AMD1



Somerton AMD2 (Glass ST61)



Astwell AMD3 (Glass SB40)



Elsdon AMD5



Danby AMD6



Howard AMD7 (Glass FT70)



Crom AMD8 (Glass FT72) Oakham AMD9 (Glass ST61)



Skipsea AMD10 (Glass FT66)



**Dilston** AMD4 (Glass FT66)

Cashel AMD11 (Glass FT66)





Lismore AMD12 (Glass FT66)



Halton AMD20 (Glass SB26)



Gosford AMD21 (Glass SB26)

SILKA DOORS

(All shown with Glass design SB27. SB27 clear visible border is 25mm)





Goodrich

Sutton



Goodrich SFG0 - With Lines



Turton

Wigmore SFG1

Ashton

SFG5 - With Lines



Caldwell SFG2 - With Lines





Wilton

Wilton SFG7 - With Lines

#### MODO FRAMES

Now with a choice of chamfered or sculptured frames.

Chamfered frame colours are only available in certain colours contact the office for more details.

AMD20 & AMD21 are not available in White.

Handle options for Modo doors with a chamfered frame are the same waist high options as Silka.



Chamfered Frame



Sculptured Frame



Ashton SFG5



SFG8 - With Lines



#### APC1, APL1, APP1, APS1 solid styles are also available (not shown)



TRADITIONAL DOORS

Dunluce 1 APA1 Page 28



Dunluce 2 (Glass BO500) APA2 Page 29



Dunluce 3 (Glass LF549) APA3 Page 29



Chester 2 (Glass FT29) APC2



Longthorpe 1 (Glass FT31)



Portland (Glass LF515) APL2 Page 32



ACDA1

Page 44



ACCESSIBLE DOORS

Banwell 2 (Glass RG18) ACDA2



Banwell 3 Toppin 2 (Glass RG36) (Glass RG34) ACDA3 ACDC2 Page 30 Page 53



Toppin 3 (Glass RG30) ACDC3 Page 52



ACDC5 Page 53



(Glass RG4) (Glass RG157) ACDD2 ACDD3 Page 46 Page 47



Rowton 2 Dunrobin 2 (Glass LF549) (Glass FT50) APM2 APP4 Page 24



(Glass B07) APS2 Page 38



Chester 3

(Glass BO501)

Corellia (Glass LF545) APT2 (Glass SB27) APW2 Page 40



Longthorpe 2

(Glass FT31) APG3

Hanwell 1 (Glass BO500) APY1



Hanwell 2 (Glass BO500) APY2 Page 36



Muncaster (Glass RG181) ACDG4 ACDG3



Marmion (Glass RG23) ACDL2 Page 54



(Glass RG11) ACDL3 Page 55



Witton 2 (Clear Glass) ACDM2 Page 26

ACDQ2

Page 48



Alderaan (Glass SB27) ACDV2 (Glass RG159) Page 50

#### CONTEMPORARY DOORS



Rowton 1

APM1

Page 21

Mortham APTS0 Page 80



Mawes (Glass RG46) APTS2 Page 70



Kenmure (Glass SB27) APTS4 Page 77



Allington (Glass FT45) APTS5



Beetham (Glass RG18) APTS6 Page 76



Bewley

(Glass SB16) APTS10

Clifton (Glass SB20) APTS11



Dalston (Glass SB27) APTS12 Page 72



Walden

APTS31

(Glass SB26)

Harewood (Glass RG34) APTS30



Brodie (Glass SB18) APTS13



Fraser (Glass RG21) APTS16 Page 74



Bamburgh (Clear Glass) APTS17



ACDM1

(Glass SB27) APTS18 APTS19



APTS20



Linstock (Glass Dia. Lead)



Wharton (Glass RG62) APTS22



Wingfield (Glass SB26) (Glass FT55) APTS23 APTS24



Bickleigh (Glass RG23) APTS25 Page 81



Page 78

(Clear Glass) APTS26



Lulworth (Glass RG20) APTS28 (Glass RG56) APTS29

Page 79





Clifden APTS32



(Glass RG23)



(Glass SB26) APTS33 Page 68



Leslie (Glass SB27) APTS34



Calshot (Glass FT43) ÀPTS35



Netley (Glass FT82) APTS36



Croft (Glass FT81) APTS37